
## **Parts Included**



Small Mix Tip (1)



Coyote Quik Glue 50cc

Tech Tip -Store all glue in cool environment for longevity.

Manufactured by



419 N. Curtis Rd., Boise, Idaho 83706 (208) 429-0026 | www.coyotedesign.com



## **QUIK GLUE CD4150**

WHITE - 50cc - 30 second set time



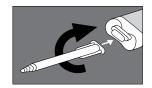
Advena Limited **Tower Business Centre** 2nd Flr. Tower Street Swatar, BKR 4013 Malta

li

## Instructions



 Purge the cartridge Snip off the tip. Insert cartridge into dispenser gun. Expel a small amount of adhesive to purge the cartridge.



2 Install mix tip Line up mix tip appropriately and twist into place. Tips can only be used once.



- Run a test bead approx. 1" in length. Store unused portion by leaving the mix tip on when done.
- \*\*\*\*
- 4 Leave used tip attached as a cap until next use to keep glue from drying out in the tubes. When your ready to use the glue again remove old tip and replace with a new tip.

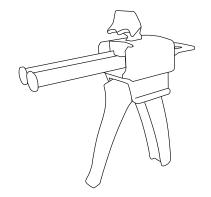


1. Read carefully BEFORE applying adhesive to ensure proper adhesion.

2. Quik Glue sets extremely fast. To ensure a proper bond, work very quickly. Refrigerate the cartridge to slow down the working time.

## Parts Sold Separately

CDDMA51 | Dispenser is required for use (sold separately)



**CD401** | 6-Pack Extra Mix Tips for 50 cc Cartridge.

**CD402** | 12-Pack Extra Mix Tips for 50 cc Cartridge.

Contact Coyote for a MSDS for this product. (208) 429-0026 or mailbox@coyotedesign.com